
COLORS

Standard



Premium



* Theses colors are not available with the Moderno SSG model.

CONSTRUCTION

Triple-layer: steel + insulation + steel

- 1 26-gauge pre-painted galvanized steel for high durability
- 2 2" tongue-and-groove meeting rail to provide a weathertight seal between sections, and rails are hemmed the entire length of the section for added strength and safety
- 3 Polystyrene insulation pressure bonded between two layers of steel for energy efficiency
- 4 20-gauge white baked-on paint finish end stiles for a nice clean look
- 5 Full-length reinforcing plates to solidly attach hinges and struts

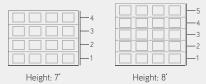


Option —

WINDLOAD The Garaga Wind Load Option is only available for specific regions. Talk to your local garage door dealer for more information.

8' high door layouts construction

The 8' high doors are built with 5 sections, except for the Moderno SSG design (4 sections).



IMPORTANT - Exterior face: light woodgrain finish. Interior face: stucco finish Door interior: regardless of the color chosen, the inside is always White

WINDOWS (20" x 13" or 41" x 16")1

Types of Glass

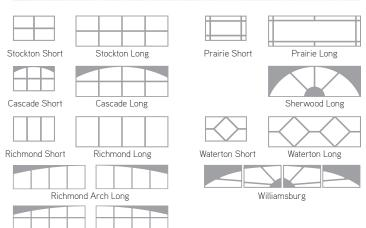


Privacy Level: X/5

Satin ¹ Double-pane glass available

Decorative inserts²





² To know what size decorative inserts are available for each door design, visit garaga.com/designcentre.

Double Stockton Arch Long

SIZES

Standard widths from 8' to 22', in 1" increments. Heights from 6'6" to 8', in 3" increments. See your garage door dealer for more details on oversized doors available.

WARRANTY

Door: limited lifetime Bolted Hardware: 1 year

Weatherstripping: 1 year Windows: 10 years against seal defects 1 year for thermal break



IN-GARAGE DELIVERY READY with a reliable Garaga garage door!

Find out the must-haves and the steps to get started. Keep your online deliveries safe, visit garaga.com/ingaragedelivery

> **LiftMaster** POWERED BY MYQ





LiftMaster

POWERED BY MY Q.



- Ultra quiet
- Belt or chain drive
- ¾ HP, AC or DC power
- Integrated camera for some models



- Ultra quiet
- Jackshaft
- DC power





- Quiet
- Belt or chain drive
 - ½ HP, AC or DC power
 - Integrated camera for some models

CONTRACTOR SERIES®

Quiet and reliable garage door openers





• Quiet



- Belt or chain drive
- ½ HP, AC or DC power



Consult garaga.com/res-openers or scan the QR code to view all available openers and accessories.



US Head Office 1 844 918-2828 Ponca City OK

Canadian Head Office 1800 464-2724 St-Georges QC




















info@garaga.com garaga.com

logo FSC

YOUR **DISTRIBUTOR**



TRADITIONAL

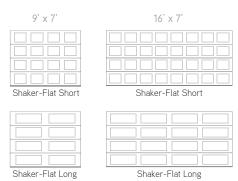
Vantage

Steel | Thickness: 2"
Polystyrene insulation

MODEL PATTERNS AND LAYOUTS

Shaker-Flat (19" x 15" and 40" x 15")







Classic Short

Classic Long

Classic Short

Classic Long





CONTEMPORARY

Vantage

Steel | Thickness: 2"
Polystyrene insulation

MODEL PATTERNS AND LAYOUTS

Moderno (1/4" continuous lines)







Moderno SSG

16' x 7'



Flush



9' x 7'



16' x 7'



sh Flush

ADD A WINDOW LAYOUT





Available for Moderno SSG, Flush, Shaker-Flat Long and Classic Short designs.



Window Layouts



Moderno SSG, 12' x 8', Black Ice, window layout: Left-side Harmony



Visit garaga.com/windowlayouts to see all the available options or scan the QR code.

Flush, 10' x 8' and 16' x 8', White, window layout: Left-side Harmony

CARRIAGE HOUSE

Vantage

MODEL PATTERNS AND LAYOUTS

Shaker-Flat (41" x 13" group of 4 rectangles)



9' x 7'

	$\Box\Box\Box\Box$

Shaker-Flat XSmall

16' x 7'

0000 0000 0000 0000
0000 0000 0000 0000
0000 0000 0000 0000
0000 0000 0000 0000

Shaker-Flat XSmall

Shaker-CS (19" x 15" and 40" x 15")



9' x 7'

Shaker-CS Short

Shaker-CS Long

16' x 7'

Shaker-CS Short

Shaker-CS Long

DECORATIVE HARDWARE













Standard



Cottage



Shaker-Flat XSmall, 9' x 7', Terrastone, windows with Richmond Arch Long Inserts



Shaker-CS Short, 9' x 7', White, windows with Double Stockton Arch Long Inserts